en 2020/09/24 50111476-05

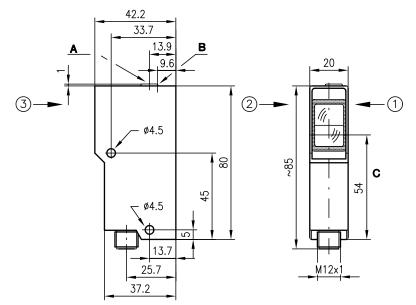
Diffuse reflection sensor with background suppression

Dimensioned drawing



0.03 ... 0.3m

- Compact construction with robust diecast zinc housing and glass optics for protection against environmental influences
- Switching output acc. to IEC 60947-5-6 (NAMUR)
- EU type examination certificate DMT 03 ATEX E 029
- 🕼 II 2G Ex ia IIC T6 Gb
- 🔄 II 2D Ex ia IIIB T 80°C Db
- For explosive gas atmospheres of subgroup IIC and non-conductive dusts acc. to subgroup IIIB



A Range adjustment

Electrical connection

- B Indicator diode
- C Optical axis

Preferred entry direction for objects (1 + 2 + 3)

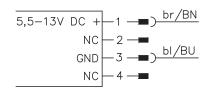
ੂੱ Accessories:

(available separately)

- Mounting systems (BT 92, UMS 1)
- Blue connection cable for intrinsically safe circuits:
 KB 092 5000 4 Ex
 50113300

KE	3-09	2-5	000	-4A	E	x	5011	3400)
KĿ	3-09	2-50	000	-4 .	Ex		5011	3398	J

Isolated switching amplifier (VS 403...)



Leuze

FRK 92 Ex i

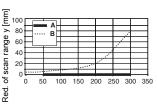
Tables

1	30		300
2	40	250	
3	40	220	
1	White 90%		
2	Gray 18%		
3	Black 6%		

Operating range [mm]

Diagrams

Typ. black/white behavior



Range x [mm]

A White 90%B Black 6%

Notes

Observe intended use!
This product is not a safety sensor and is not intended as personnel protection.
The product may only be put into operation by competent persons.
Only use the product in accordance with its intended use.
For operation in potentially explosive atmospheres,

an isolated switching amplifier is required.

Technical data

Optical data

Óperating range (white 90%) Adjustment range Light beam characteristic Light source Wavelength Intensity

Time behavior Switching frequency Response time Readiness delay

Electrical data

Nominal voltage Operating voltage U_B Residual ripple Bias current (without reflection) Switching output Function

Indicators Yellow LED

Mechanical data Housing Surface Optics Weight Connection type Environmental data Ambient temp. (operation/storage) VDE protection class¹⁾ Protective circuit²⁾ Degree of protection Light source Standards applied Explosion protection Certification Maximum safe voltage Maximum safe voltage Maximum safe voltage Internal inductance L_i

- 1) Rating voltage 250VAC
- 2) 2=polarity reversal protection

30 ... 300mm 50 ... 300mm Divergent LED (modulated light) 880nm (infrared light) < 1.1mW/mm²

60 Hz 8.5 ms ≤ 100 ms

 $\begin{array}{l} 8.2 VDC \\ 5.5 \hdots 13 VDC (incl. residual ripple) \\ Max. 0.35 V_{SS} \\ \leq 1 \, mA \\ NAMUR (IEC 60947-5-6) \\ Light switching \\ (light/dark setting on switching amplifier) \end{array}$

Reflection

Diecast zinc Anti-static epoxy coating Glass 140g M12 connector

-20°C ... +50°C/-30°C ... +70°C II 2 IP 67 Exempt group (in acc. with EN 62471) IEC 60947-5-2

 $\langle \overline{\epsilon_x} \rangle$ II 2G Ex ia IIC T6 Gb $\langle \overline{\epsilon_x} \rangle$ II 2D Ex ia IIIB T 80°C Db U_{max} 13V I_{max} 40mA $\leq 70\,nF$ $\leq 200\,\mu H$

Order guide

Designation FRK 92/3-300 L Ex Part no. 50080724

Diffuse reflection sensor with background suppression

Operating instructions for the 92 Ex series for use in potentially explosive areas.

The sensors produced by Leuze electronic GmbH + Co. KG for use in potentially explosive areas are sensors which function on the optical electronic principle. Without making physical contact, these sensors detect objects which are located in or which pass through the light beam.

The devices of the 92 Ex series (LS throughbeam photoelectric sensor, PRK retro-reflective photoelectric sensor and FRK diffuse reflection sensor) were designed for use in explosive gas atmospheres of group II, subgroup IIC (according to EU Directive 94/9/EC, corresponds to device group II, device category 2G, zone 1) and for non-conductive dusts (subgroup IIB) in compliance with standards EN 60079-0:2012 + A11:2013 and EN 60079-11:2012. The EU Declaration of Conformity can be found under www.leuze.com.

The intrinsic safety of the sensors is ensured only in combination with corresponding electrical equipment according to IEC 60947-5-6 (NAMUR), e.g. isolated switching amplifier VS 403.

	NOTE						
0	-	An isolated switching amplifier must be used for each sensor. In the case of the throughbeam photoelectric sensor, an isolated switching amplifier is required for both the transmitter and the receiver.					
	-	The sensors must not be connected together at an isolated switching amplifier.					
	-	When using an isolated switching amplifier, it must be ensured that the characteristic data specific to explosion protection of both devices are not exceeded.					

Installation, commissioning

ATTENTION! Due to the physical circumstances, the photoelectric sensors of the 92 Ex series must not be used for the protection of persons or for purposes of emergency shutdown. The related extracted extracted extracted and resistence of the 20 First extracted extracted

The photoelectric sensors of the 92 Ex series must only be installed and maintained by trained electricians.

The respective applicable national regulations for the installation of electrical equipment in potentially explosive areas must be observed.

During installation and commissioning of the devices, the EC type examination certificate DMT 03 ATEX E 029 is to be observed.

To connect the intrinsically safe sensors with corresponding equipment, it is possible to use, for example, the blue interconnection cable KB-092-5000-4 Ex (angular connector, part no. 50113399) or KB-092-5000-4A Ex (axial connector, part no. 50113400) from Leuze electronic GmbH + Co. KG.

Maintenance

No changes may be made to the devices of the 92 Ex series for potentially explosive areas.

Repairs to the sensors may only be performed by persons trained for such work or by the manufacturer.

Defective devices must be replaced immediately.

Cyclical maintenance of the sensors is not necessary.

Depending on the environmental conditions, it may occasionally be necessary to clean the light-emission surfaces of the sensors.

This cleaning must only be performed by persons trained for performing this task.

Chemical resistance

The 92 Ex series sensors demonstrate good resistance against many diluted acids and bases.

Exposure to organic solvents is possible only under certain circumstances and only for short periods of time.

Resistance to chemicals should be examined on a case by case basis.