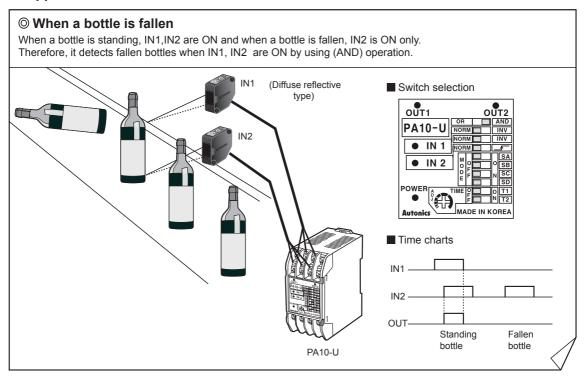
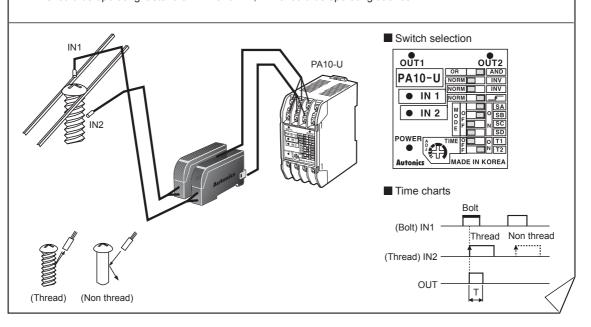
### Application 1



# Application 2

#### O Detecting thread of screws

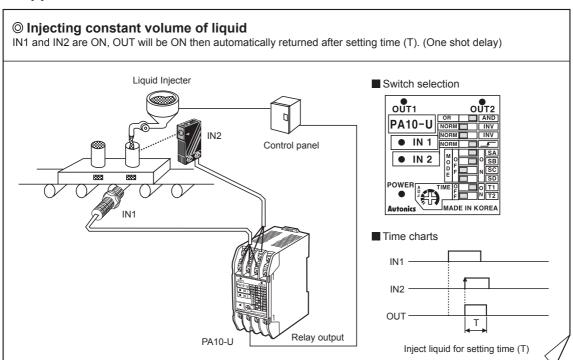
- IN1 is for detecting screws and IN2 is for detecting thread of screws.
- IN1 and IN2 are ON, OUT will be ON then automatically returned after setting time (T).
   (One shot delay)
- IN1 should be operating faster than IN2 and IN2, IN1 should be operating at once .



O-12 Autonics

# **Applications**

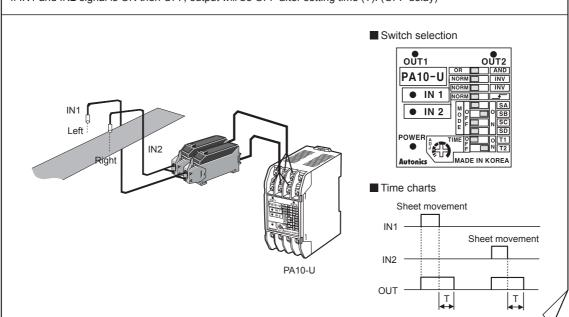
# Application 3



## Application 4

## O Detecting location of sheet

Install two sensors at both edges of sheet, when IN1 and IN2 are OFF, it detects this sheet is not out. When one of them is ON, it detects that one side of sheet has moved and then output will be ON. If IN1 and IN2 signal is ON then OFF, output will be OFF after setting time (T). (OFF delay)



(A) Photoelectric Sensors

(C) Door/Area Sensors

(D) Proximity Sensors

(H) Temperature Controllers

(I) SSRs / Power Controllers

(K) Timers

(P) Switching Mode Powe Supplies

(Q) Stepper Motors & Drivers & Controllers

(R) Graphic/ Logic Panels

O-13 **Autonics** 

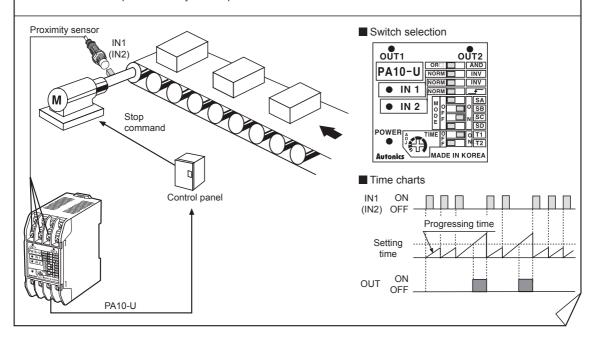
# **Applications**

#### Application 5

#### O Sensing a problem with the conveyor

The output will be ON when there is no input signal within setting time. (Low-speed detection mode)

Ex)When setting as 3 sec. for T (Setting time), and there is no input signal within 3sec., the output will be ON and it is able to stop the motor by this output.



O-14 Autonics